29 mm (1.13") photomultiplier 9107B series data sheet



1 description

The 9107B is a 29 mm (1.13") diameter end window photomultiplier with blue-green sensitive bialkali photocathode and 11 high gain, high stability, SbCs dynodes of linear focused design. The 9107QB is a variant for applications requiring uv sensitivity.

2 applications

- · wide range of applications
- spectroscopy
- x-ray & gamma-ray spectroscopy
- photon counting of bio- and chemi-luminescent samples

3 features

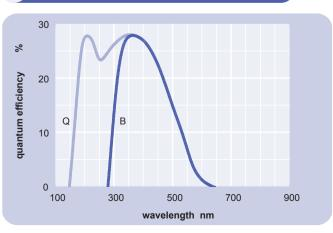
- · compact (a short version of the 9125B)
- · high gain
- · low operating voltage
- good SER
- · good pulse height resolution

4 window characteristics

	9107B borosilicate	9107QB* fused silica
spectral range**(nm) refractive index (n _d)	280 - 630 1.49	160 - 630 1.46
K (ppm) Th (ppb) U (ppb)	300 250 100	<10 <10 <10

^{*} note that the sidewall of the envelope contains graded seals of high K content

5 typical spectral response curves

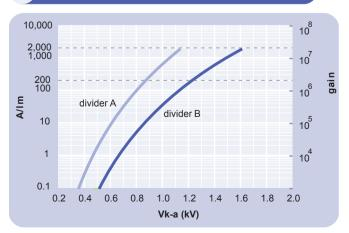


6 characteristics

photocathode: bialkali active diameter quantum efficiency at peak luminous sensitivity with CB filter with CR filter dynodes: 11LFSbCs	mm % µA/lm	7	25 28 65 11	
anode sensitivity in divider A: nominal anode sensitivity max. rated anode sensitivity overall V for nominal A/Im overall V for max. rated A/Im gain at nominal A/Im	A/lm A/lm V V x 10 ⁶		200 2000 850 1100 3	1150
dark current at 20 °C: dc at nominal A/Im dc at max. rated A/Im dark count rate	nA nA s ⁻¹		0.2 2 100	5
afterpulse rate: afterpulse time window pulsed linearity (-5% deviation)	% µs):	0.1	1	6.4
divider A divider B pulse height resolution: single electron peak to valley	mA mA ratio		25 100 2	
¹³⁷ Cs with 1" x 1" Nal (T1) rate effect (I _a for Δg/g=1%): magnetic field sensitivity: the field for which the output	μA		7.5 20	
decreases by 50 % most sensitive direction	T x 10 ⁻⁴ % °C ⁻¹		2 ± 0.5	
temperature coefficient: timing: single electron rise time single electron (fwhm) single electron jitter (fwhm) transit time weight:	ns ns ns ns ns		4.5 7.5 4 33 45	
maximum ratings: anode current cathode current gain sensitivity temperature V (k-a) ⁽¹⁾ V (k-d1)	μA nA x 10 ⁶ A/Im °C V	-30		100 50 30 2000 60 2000 300
V (d-d) ⁽²⁾ ambient pressure (absolute)	V kPa			300 202

⁽¹⁾ subject to not exceeding max. rated sensitivity (2) subject to not exceeding max rated V(k-a)

typical voltage gain characteristics



^{**}wavelength range over which quantum efficiency exceeds 1 % of peak

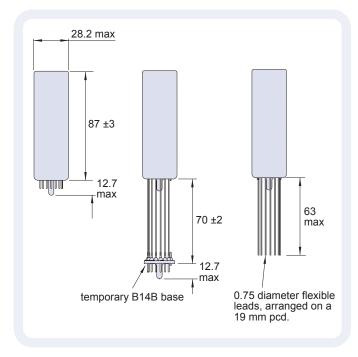
8 voltage divider distribution

k							
A 2F	R	 R	R	R	R	R	Standard
B 2F	RR	 R	2R	3R	4R	3R	High Pulsed Linearity

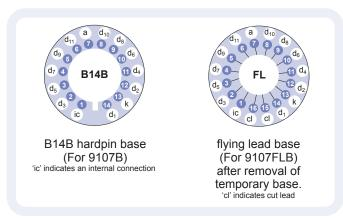
Characteristics contained in this data sheet refer to divider A unless stated otherwise.

9 external dimensions mm

The drawings below show the 9107B in hardpin format, the 9107FLB in flying lead format with temporary B14B base fitted and the 9107FLB in flying lead format.



10 base configuration (viewed from below)



Our range of B14B sockets, available for the B14B hardpin base, includes versions with or without a mounting flange, and versions with contacts for mounting directly onto printed circuit boards.

ET Enterprises Limited 45 Riverside Way Uxbridge UB8 2YF United Kingdom

tel: +44 (0) 1895 200880 fax: +44 (0) 1895 270873 e-mail: sales@et-enterprises.com

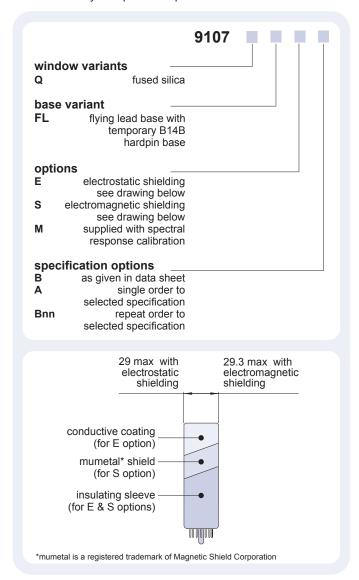
ADIT Electron Tubes

ADIT Electron Tubes 300 Crane Street Sweetwater TX 79556 USA tel: (325) 235 1418 toll free: (800) 399 4557 fax: (325) 235 2872

e-mail: sales@et-enterprises.com e-mail: sales@electrontubes.com web site: www.et-enterprises.com web site: www.electrontubes.com

11 ordering information

The 9107B meets the specification given in this data sheet. You may order **variants** by adding a suffix to the type number. You may also order **options** by adding a suffix to the type number. You may order product with **specification options** by discussing your requirements with us. If your selection option is for one-off order, then the product will be referred to as 9107A. For a repeat order, ET Enterprises will give the product a two digit suffix after the letter B, for example B21. This identifies your specific requirement.



12 voltage dividers

The standard voltage dividers available for all variants of these pmts are tabulated below:

				d ₈ d				
C637A	2R	R	 R	R	R	R	R	
C637B	2R	R	 R	2R	3R	4R	3R	
C637C	150 V	R	R	R	R	R	R	

 $R = 330 \text{ k}\Omega$

choose accessories for this pmt on our website

an ISO 9001 registered company

The company reserves the right to modify these designs and specifications without notice. Developmental devices are intended for evaluation and no obligation is assumed for future manufacture. While every effort is made to ensure accuracy of published information the company cannot be held responsible for errors or consequences arising therefrom.



© ET Enterprises Ltd, 2010 DS_ 9107B Issue 8 (23/08/10)